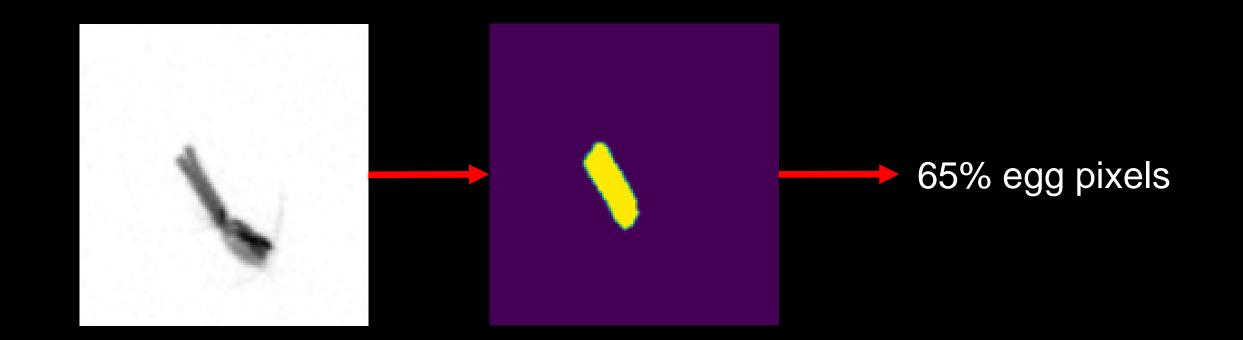
Designing new tools for functional trait extraction from in situ plankton images

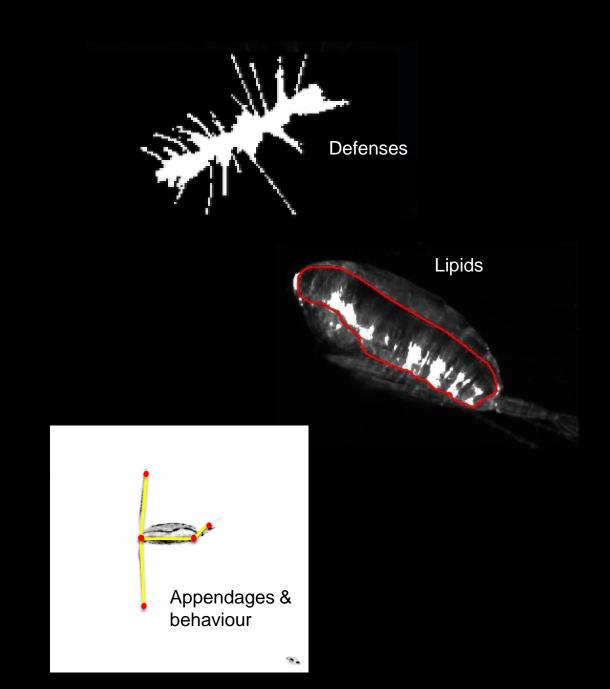


Eric Orenstein^{1,*}, Louis Caray--Counil¹, Frédéric Maps², Sakina-Dorothée Ayata¹, Jean-Olivier Irisson¹

¹Sorbonne Université, ²Université Laval / Takuvik, ^{*}Current address: Monterey Bay Aquarium Research Institute Aquatic Sciences 2021 Imagine/Imaging the Ocean – Pelagic imaging for a sustainable future June 26, 2021

Functional traits

- Characteristics of individual organism that impacts fitness
- Ecosystems can be described as structured by such traits
- Many traits are directly measurable from image data



A crucial trait: egg production

- Question: What is the timing and intensity of copepod reproduction in different populations?
- Objective: Detect reproduction as indicated from egg bearing images.

A crucial trait: egg production

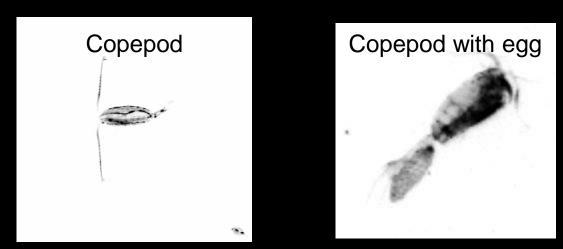
- Data
 - Underwater Visual Profiler images
 - Globally distributed
 - Hand segmented all egg pixels from each ROI
 - Copepods: ~160k
 - With eggs: 1909








- Goal: estimate eggs in a given image
- Approaches:
 - Semantic classification




- Goal: estimate eggs in a given image
- Approaches:
 - Semantic classification
 - Object detection



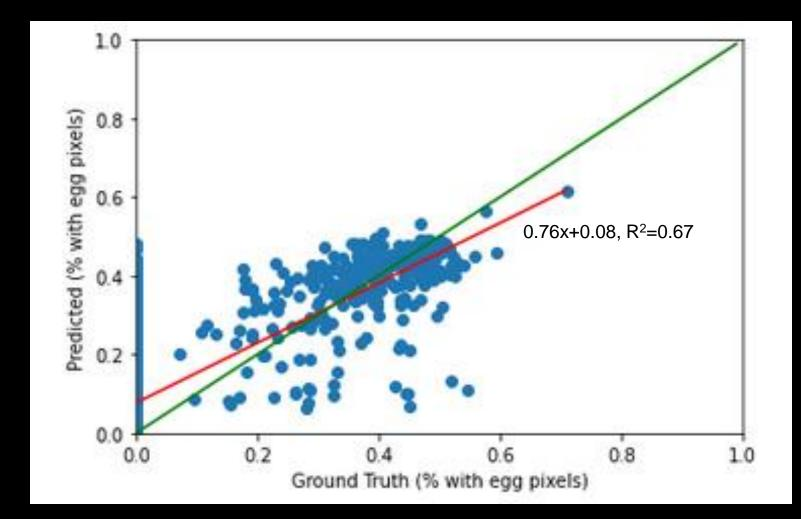
- Goal: estimate eggs in a given image
- Approaches:
 - Semantic classification
 - Object detection
 - Semantic segmentation

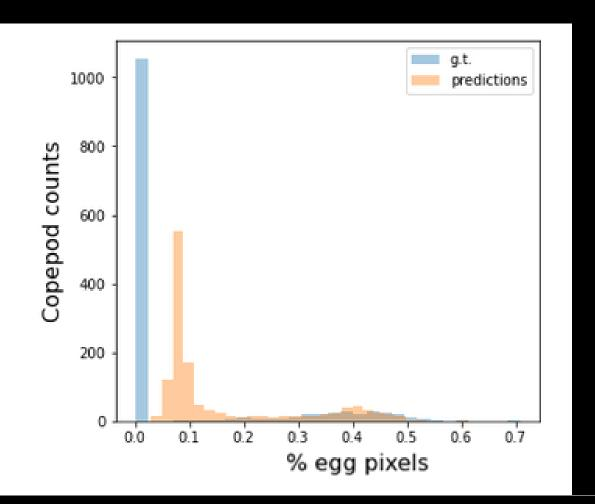


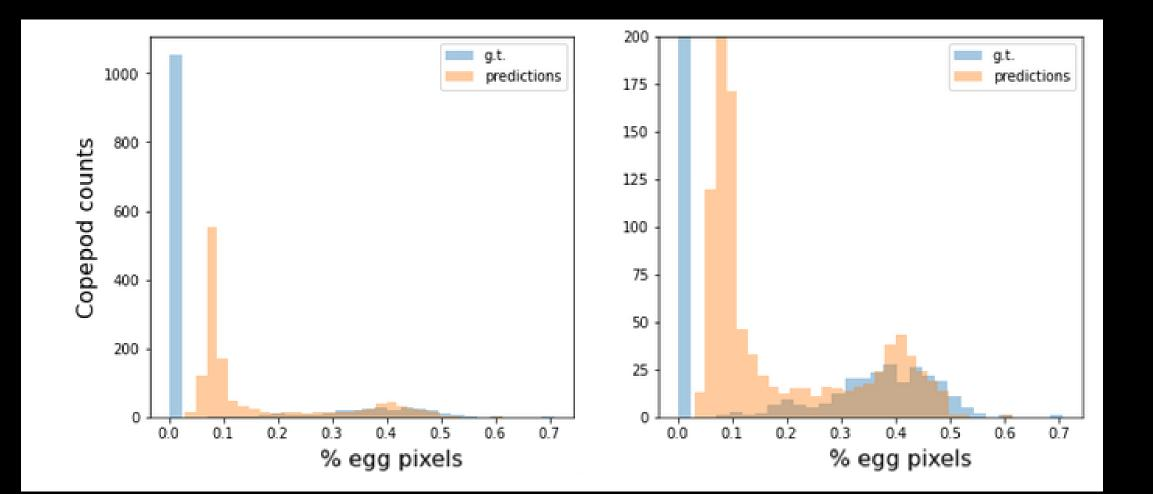
- Goal: estimate eggs in a given image
- Approaches:
 - Semantic classification
 - Object detection
 - Semantic segmentation
 - Deep regression



- Two training stages:
 - 1. Semantic classifier to select egg-bearing copepods
 - 2. Deep regression model to estimate % egg pixels
- Final evaluation is done passing data not seen in either training through both stages
- Evaluation is done comparing the true egg mass distribution to the estimated one from the regression







Things to do/think about

- How to deal with data imbalance due to:
 - many more non-egg bearing copepod images?
 - natural distribution per region/profile?
 - appearance of eggs different species?
- Empirical threshold for minimum egg-mass?
- How to expand these techniques to other functional traits?
- How to leverage output to ease annotation burden?

Take home

- Computer vision approaches to automate functional trait extraction are viable and potentially valuable.
- Using them can help us create new, large datasets of functional traits at the individual and population level

Thank you!